




2024094 KwaZulu-Natal MASTERS




MD 45

Box 1

				1.	2.	3.
TSA760145	KZN		1. Neil TAYLOR Lance SWAN		1-6, 2-6	7-6, 6-3
TSA751067	KZN		2. Gavin LINNETT Mark BUTLIN	6-1, 6-2		6-4, 7-5
TSA761131	KZN		3. Alistair MINGAY Peter BARRACLOUGH	6-7, 3-6	4-6, 5-7	

Standings	Points	Wins	Losses	Sets	Games
1. BUTLIN / LINNETT	4	2	0	4 - 0 (100%)	25 - 12 (67.57%)
2. SWAN / TAYLOR	2	1	1	2 - 2 (50%)	16 - 21 (43.24%)
3. BARRACLOUGH / MINGAY	0	0	2	0 - 4 (0%)	18 - 26 (40.91%)

Box 2

				1.	2.	3.
TSAJJ1074	KZN		1. Maseehoolla ASMAL MOHAMED SAYED ARON		6-1, 6-2	6-3, 6-7, 7-6
TSA771172	GN		2. Heinrich GUSE Jaco DROTSKIE	1-6, 2-6		3-6, 2-6
TSA710063	KZN		3. Lulamile NOMPUKU Grant HLENGWA	3-6, 7-6, 6-7	6-3, 6-2	

Standings	Points	Wins	Losses	Sets	Games
1. ARON / ASMAL	4	2	0	4 - 1 (80%)	31 - 19 (62%)
2. HLENGWA / NOMPUKU	2	1	1	3 - 2 (60%)	28 - 24 (53.85%)
3. DROTSKIE / GUSE	0	0	2	0 - 4 (0%)	8 - 24 (25%)

1/2 Playoff

BUTLIN / LINNETT	
ARON / ASMAL	BUTLIN / LINNETT 6-1, 6-4

3/4 Playoff

SWAN / TAYLOR	
HLENGWA / NOMPUKU	SWAN / TAYLOR 6-4, 6-4

5/6 Playoff

BARRACLOUGH / MINGAY	
DROTSKIE / GUSE	BARRACLOUGH / MINGAY 6-4, 6-3